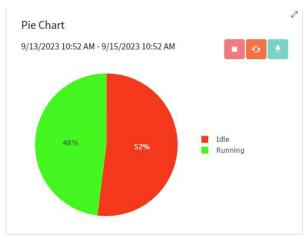



## **Asset Utilization Software**



Furnace/Assets Idle or Running Pie Chart

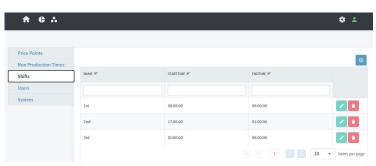


Electricity Usage



Electricity Total Cost by Asset

- Cost per load reporting
- Department or single furnace utilization
- Aids in calculating carbon footprint by demonstrating how assets are used
- Enhanced visibility in operations
  - Optimize resources
  - Reduce waste
  - Improve efficiency
- Gas and Electricity flow by individual furnace or entire department
  - dollars by kW of CFH
  - consumption of Endo, Natural Gas, Nitrogen, Argon, etc.
- Flexible and customizable scripting
- Multiple reporting formats by Furnace, Department, Line, Work Cell:
  - Circle/Pie Chart
  - Stacked Bar Graph
  - Exported Tabular Views
- Simple grouping of assets and data
- SuperDATA (Data Center) compatible



Configuration Screen



Super Systems

SERVICE. SOLUTIONS. INNOVATION.